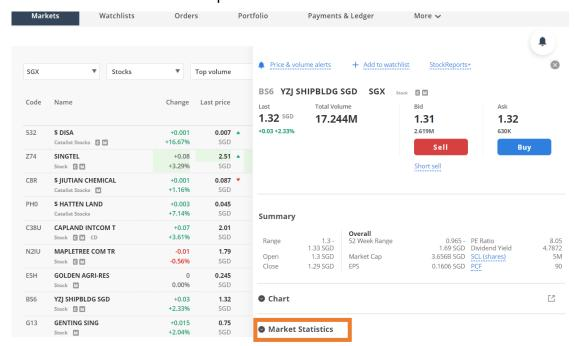


Market Statistics

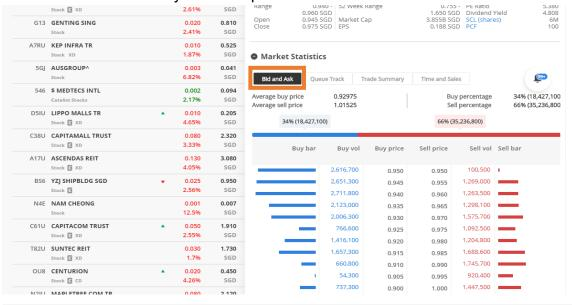
Market Statistics allows an investor to gain an in-depth view of the stock movement. You can view Bid and Ask, Queue Track, Trade Summary, Time and Sales. To access these features, open up a counter information ticket and click on "Market Statistics" to expand the section.



Market Statistics features

Bid and Ask

View the "live" buy and sell queue of the counter.

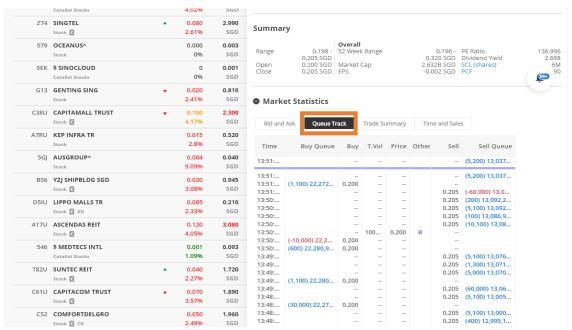


Co. Reg. No.: 196600262R Last Updated – 03 July 2023



Queue Track

View queue sequence of the counter.



Time: Time of the queue sequence

Buy Queue: Total Buy volume

Buy: Buy price

T. Vol: Traded volume

Price: Price done

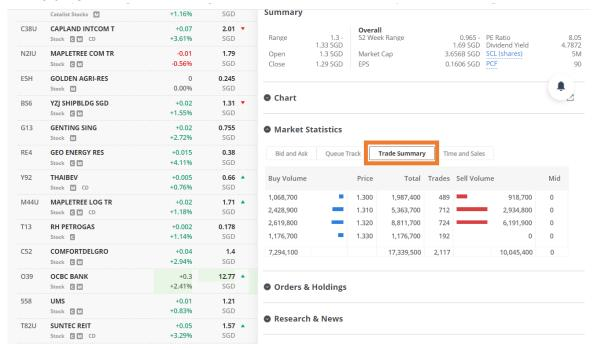
Sell: Sell Price

Sell Queue: Total Sell volume



Trade Summary

This feature summarizes the Trade Summary in terms of price, trade and volume.



Buy Volume: Total buy volume/ Buy volume chart

Price: The price which the trade is done

Total: Total volume

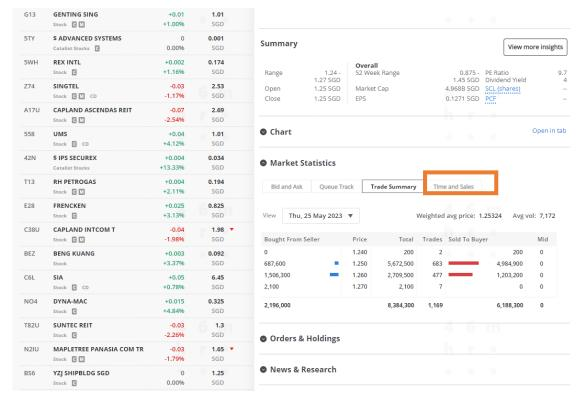
Trades: Number of trades done

Sell Volume: Total sell volume / Sell volume chart **Mid:** Number of shares transacted in a married deal



Time and Sales

This feature captures the Time and Sales of each trade done for the counter.



Time: The time which the trade is done

Price: The price which the trade is done

Trade Size: The total volume of trade done

Bid-Ask: Narration of the sales closed